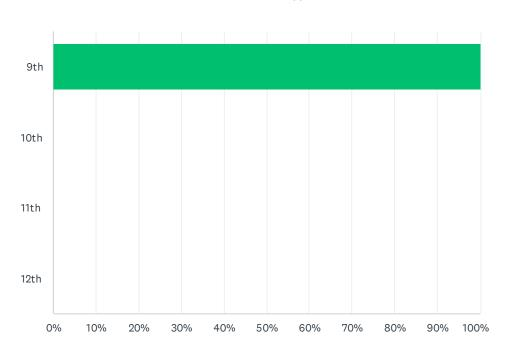
Q1 What is your current grade level?

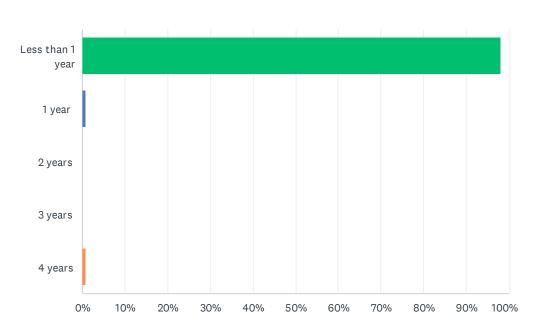




ANSWER CHOICES	RESPONSES	
9th	100.00%	106
10th	0.00%	0
11th	0.00%	0
12th	0.00%	0
TOTAL		106

Q2 How many years have you attended Rosary?

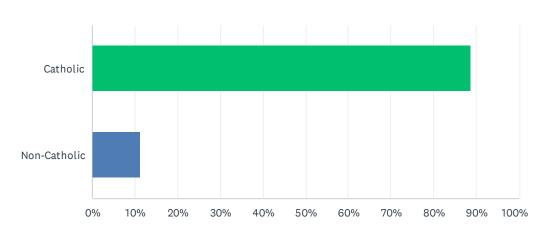




ANSWER CHOICES	RESPONSES	
Less than 1 year	98.11%	104
1 year	0.94%	1
2 years	0.00%	0
3 years	0.00%	0
4 years	0.94%	1
TOTAL		106

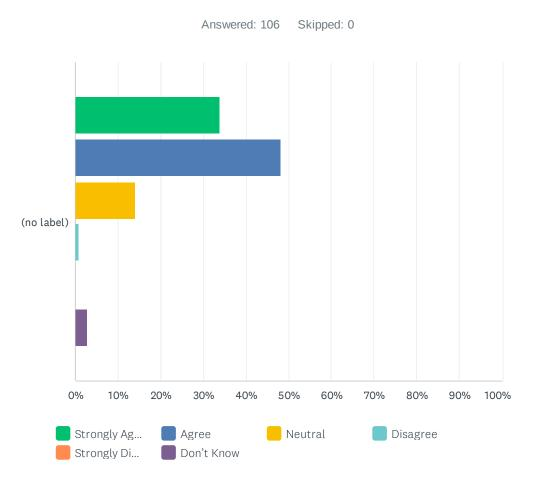
Q3 Religious Affiliation

Answered: 106 Skipped: 0



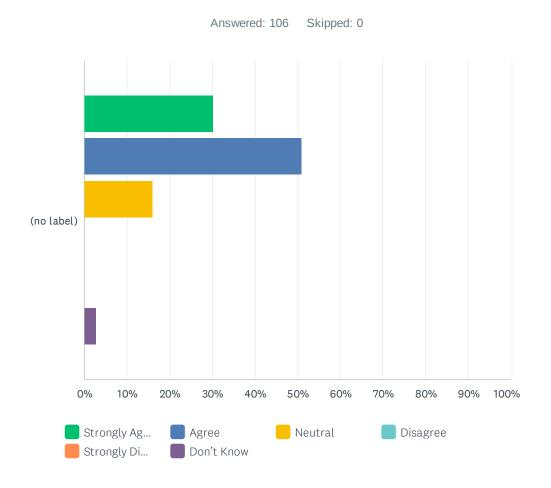
ANSWER CHOICES	RESPONSES	
Catholic	88.68%	94
Non-Catholic	11.32%	12
TOTAL		106

Q4 Everyone in the Rosary Academy community- administrators, faculty, staff, students, and parents/guardians, alumnae, and supporters-knows and understands the school's mission.



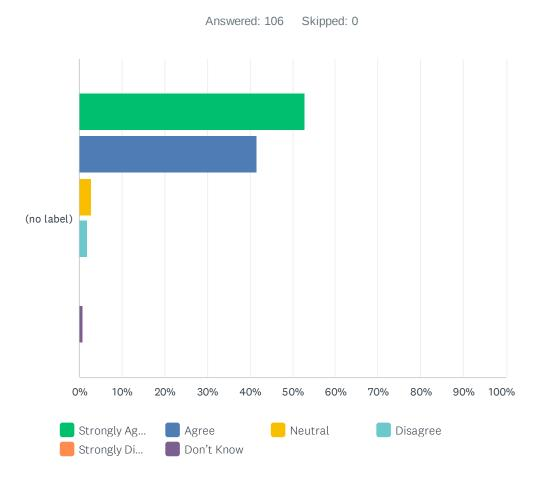
	STRONGLY AGREE	AGREE	NEUTRAL	DISAGREE	STRONGLY DISAGREE	DON'T KNOW	TOTAL	WEIGHTED AVERAGE
(no label)	33.96% 36	48.11% 51	14.15% 15	0.94% 1	0.00%	2.83%	106	4.07

Q5 Everything we do at Rosary Academy is guided and directed by our mission.



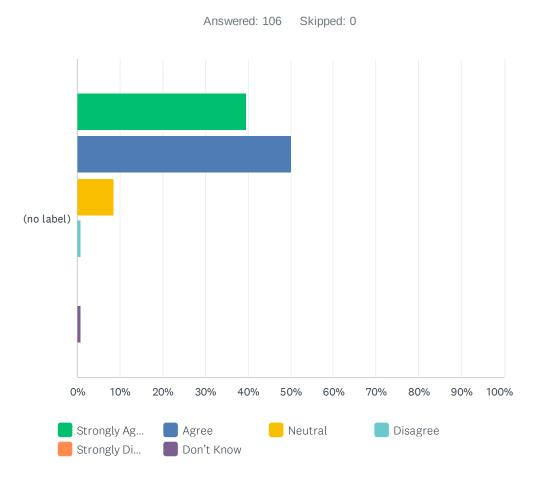
	STRONGLY AGREE	AGREE	NEUTRAL	DISAGREE	STRONGLY DISAGREE	DON'T KNOW	TOTAL	WEIGHTED AVERAGE
(no	30.19%	50.94%	16.04%	0.00%	0.00%	2.83%		
label)	32	54	17	0	0	3	106	4.03

Q6 Rosary Academy's mission statement clearly expresses a commitment to Catholic identity.



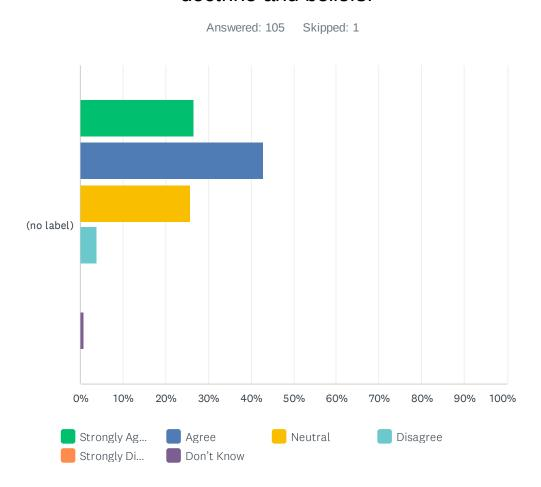
	STRONGLY AGREE	AGREE	NEUTRAL	DISAGREE	STRONGLY DISAGREE	DON'T KNOW	TOTAL	WEIGHTED AVERAGE
(no	52.83%	41.51%	2.83%	1.89%	0.00%	0.94%		
label)	56	44	3	2	0	1	106	4.42

Q7 Rosary Academy provides an academically rigorous Catholic religion program taught by qualified teachers.



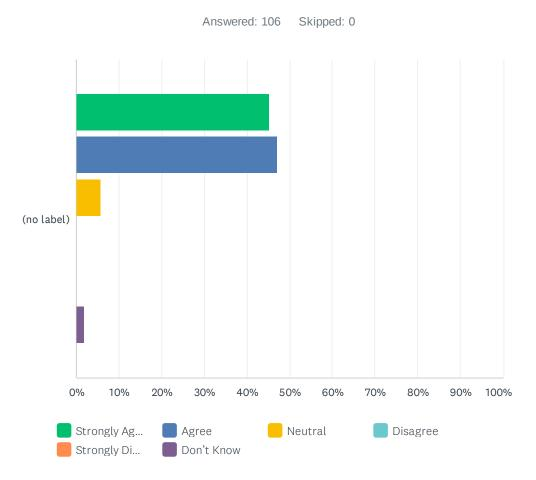
	STRONGLY AGREE	AGREE	NEUTRAL	DISAGREE	STRONGLY DISAGREE	DON'T KNOW	TOTAL	WEIGHTED AVERAGE
(no	39.62%	50.00%	8.49%	0.94%	0.00%	0.94%		
label)	42	53	9	1	0	1	106	4.25

Q8 In all subjects, teachers help students think critically and ethically about the world around them, using the lens of Gospel values and Catholic doctrine and beliefs.



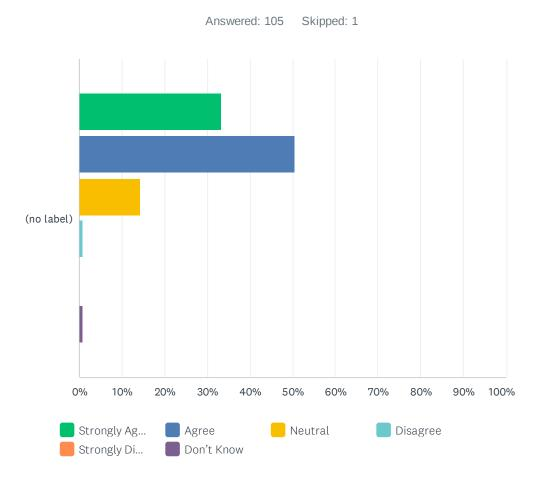
	STRONGLY AGREE	AGREE	NEUTRAL	DISAGREE	STRONGLY DISAGREE	DON'T KNOW	TOTAL	WEIGHTED AVERAGE
(no label)	26.67% 28	42.86% 45	25.71% 27	3.81% 4	0.00%	0.95% 1	105	3.90

Q9 Rosary Academy provides opportunities outside the classroom for students' faith formation and participation in retreats, prayer, Mass, sacraments, and other spiritual experiences.



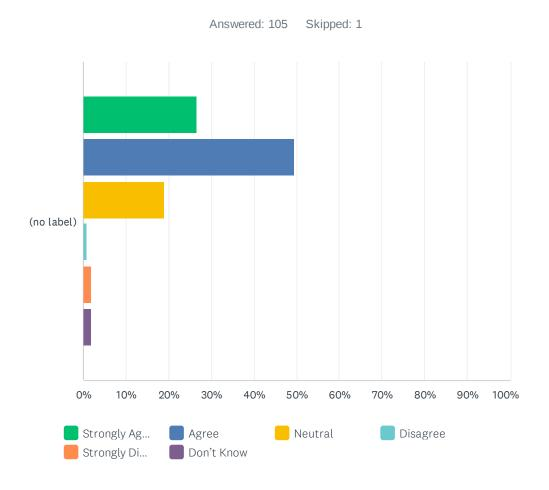
	STRONGLY AGREE	AGREE	NEUTRAL	DISAGREE	STRONGLY DISAGREE	DON'T KNOW	TOTAL	WEIGHTED AVERAGE
(no	45.28%	47.17%	5.66%	0.00%	0.00%	1.89%	106	4.22
label)	48	50		0	0		106	4.32

Q10 Rosary Academy provides opportunities outside the classroom for students to participate in service activities.



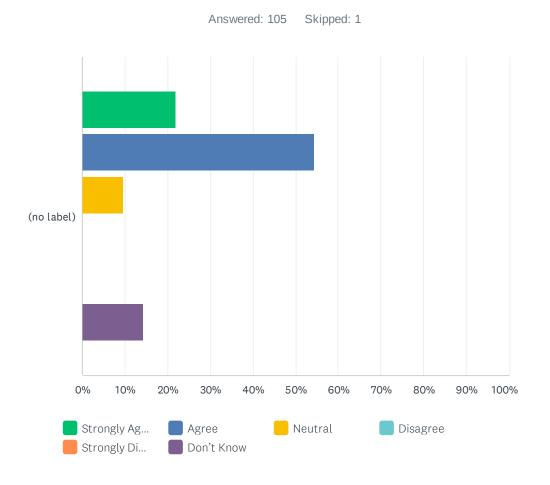
	STRONGLY AGREE	AGREE	NEUTRAL	DISAGREE	STRONGLY DISAGREE	DON'T KNOW	TOTAL	WEIGHTED AVERAGE
(no	33.33%	50.48%	14.29%	0.95%	0.00%	0.95%		
label)	35	53	15	1	0	1	105	4.13

Q11 Administrators, faculty and staff serve as role models of faith and service to students.



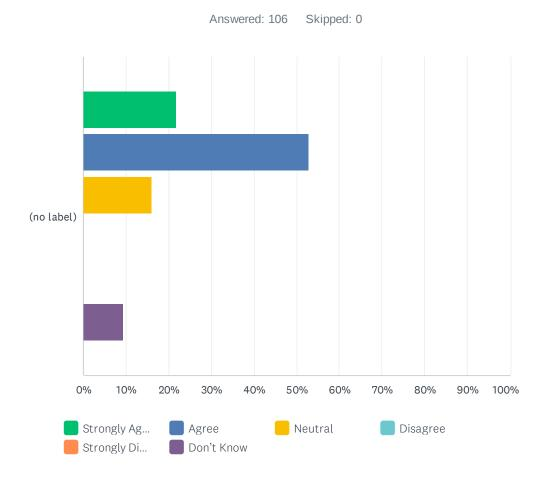
	STRONGLY AGREE	AGREE	NEUTRAL	DISAGREE	STRONGLY DISAGREE	DON'T KNOW	TOTAL	WEIGHTED AVERAGE
(no	26.67%	49.52%	19.05%	0.95%	1.90%	1.90%		
label)	28	52	20	1	2	2	105	3.92

Q12 Rosary Academy provides opportunities for faith formation for faculty and staff.



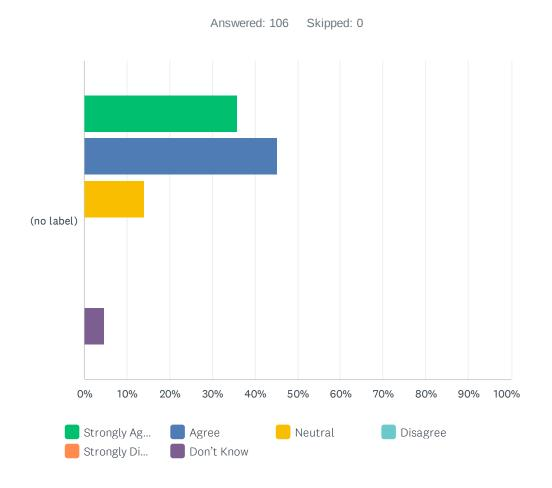
	STRONGLY AGREE	AGREE	NEUTRAL	DISAGREE	STRONGLY DISAGREE	DON'T KNOW	TOTAL	WEIGHTED AVERAGE
(no	21.90%	54.29%	9.52%	0.00%	0.00%	14.29%		
label)	23	57	10	0	0	15	105	3.55

Q13 Rosary Academy provides opportunities for faith formation for parents/guardians and other adult members of the school community.



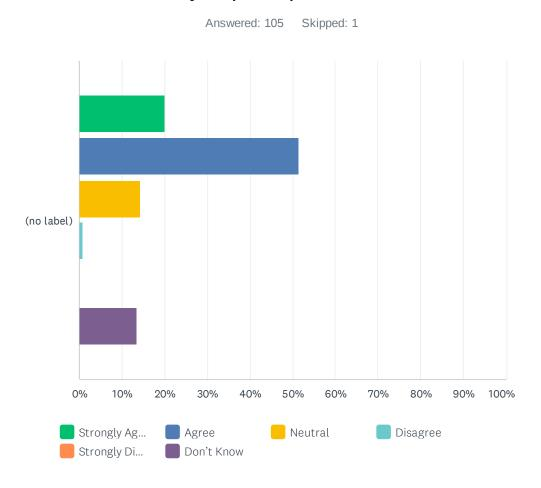
	STRONGLY AGREE	AGREE	NEUTRAL	DISAGREE	STRONGLY DISAGREE	DON'T KNOW	TOTAL	WEIGHTED AVERAGE
(no	21.70%	52.83%	16.04%	0.00%	0.00%	9.43%		
label)	23	56	17	0	0	10	106	3.68

Q14 Rosary Academy helps parents/guardians support the faith life of their child.



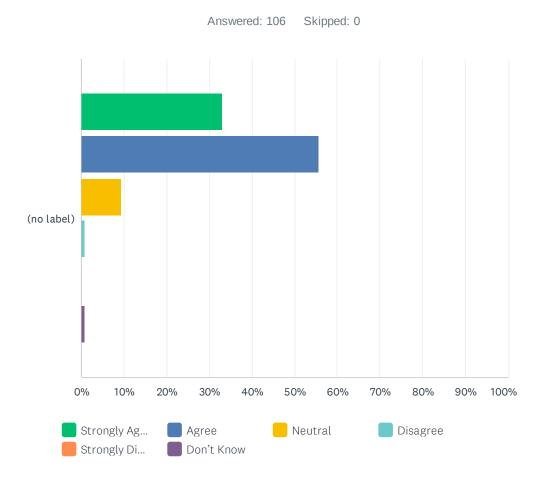
	STRONGLY AGREE	AGREE	NEUTRAL	DISAGREE	STRONGLY DISAGREE	DON'T KNOW	TOTAL	WEIGHTED AVERAGE
(no	35.85%	45.28%	14.15%	0.00%	0.00%	4.72%		
label)	38	48	15	0	0	5	106	4.03

Q15 Rosary Academy provides opportunities for adult members of the school community to participate in service activities.



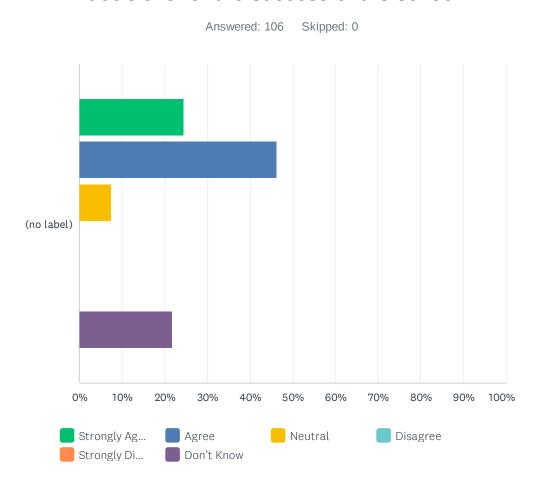
	STRONGLY AGREE	AGREE	NEUTRAL	DISAGREE	STRONGLY DISAGREE	DON'T KNOW	TOTAL	WEIGHTED AVERAGE
(no	20.00%	51.43%	14.29%	0.95%	0.00%	13.33%		
label)	21	54	15	1	0	14	105	3.50

Q16 The faculty and staff in the school support the faith life of the school community.



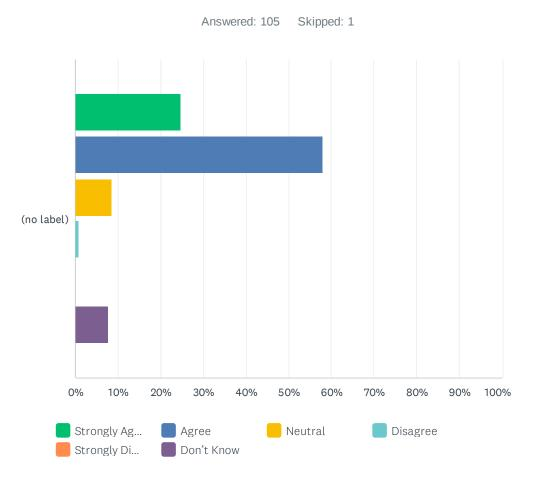
	STRONGLY AGREE	AGREE	NEUTRAL	DISAGREE	STRONGLY DISAGREE	DON'T KNOW	TOTAL	WEIGHTED AVERAGE
(no	33.02%	55.66%	9.43%	0.94%	0.00%	0.94%		
label)	35	59	10	1	0	1	106	4.18

Q17 There is a person or group (such as a consultative board) who collaborates with the school administration to make or recommend decisions for the success of the school.



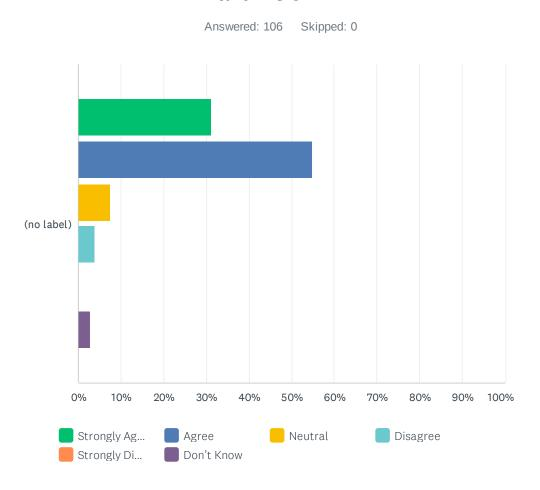
(no 24.53% 46.23% 7.55% 0.00% 0.00% 21.70%		AGREE	NEUTRAL	DISAGREE	STRONGLY DISAGREE	DON'T KNOW	TOTAL	WEIGHTED AVERAGE
label) 26 49 8 0 0 23 106	`		7.55% 8	0.00%	0.00%		106	3.30

Q18 Rosary Academy administration takes responsibility for the development and oversight of school programs, personnel, and school operations.



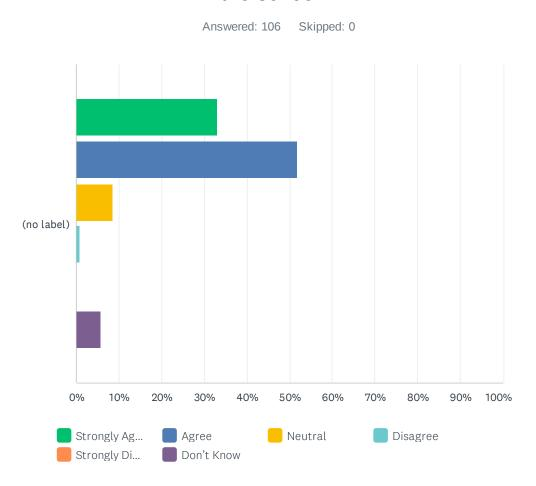
	STRONGLY AGREE	AGREE	NEUTRAL	DISAGREE	STRONGLY DISAGREE	DON'T KNOW	TOTAL	WEIGHTED AVERAGE
(no label)	24.76% 26	58.10% 61	8.57% 9	0.95% 1	0.00%	7.62% 8	105	3.84

Q19 Rosary Academy administration involves all members of the school community to ensure that everything we do embodies the school's mission and vision.



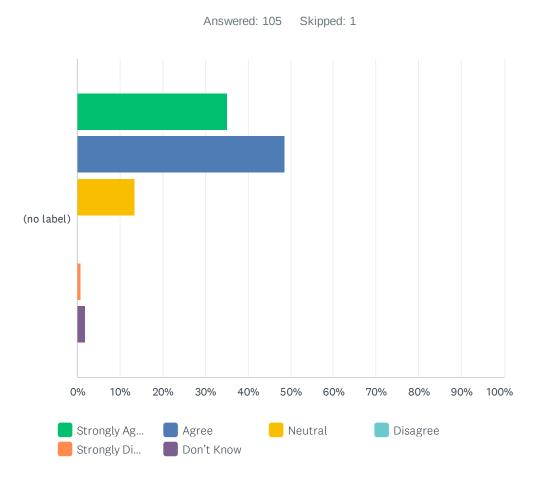
	STRONGLY AGREE	AGREE	NEUTRAL	DISAGREE	STRONGLY DISAGREE	DON'T KNOW	TOTAL	WEIGHTED AVERAGE
(no label)	31.13% 33	54.72% 58	7.55%	3.77%	0.00%	2.83%	106	4.05
labely							100	7.00

Q20 Rosary Academy administration finds ways to help faculty, staff, students, and parents collaborate in striving for excellence in all aspects of the school.



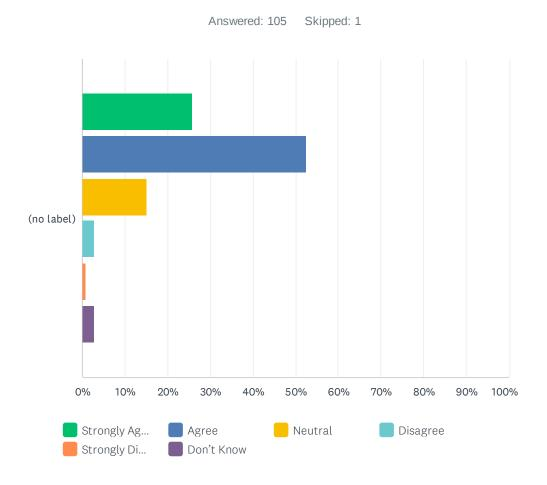
	STRONGLY AGREE	AGREE	NEUTRAL	DISAGREE	STRONGLY DISAGREE	DON'T KNOW	TOTAL	WEIGHTED AVERAGE
(no label)	33.02% 35	51.89% 55	8.49%	0.94%	0.00%	5.66%	106	4.00
iabei)							100	4.00

Q21 Rosary Academy has a challenging curriculum infused with Gospel values that prepare students for college, work, and life.



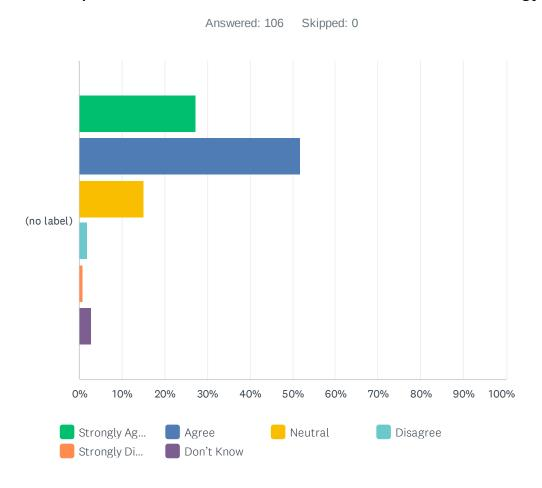
	STRONGLY AGREE	AGREE	NEUTRAL	DISAGREE	STRONGLY DISAGREE	DON'T KNOW	TOTAL	WEIGHTED AVERAGE
(no	35.24%	48.57%	13.33%	0.00%	0.95%	1.90%		
label)	37	51	14	0	1	2	105	4.11

Q22 The curriculum at Rosary Academy prepares students to be capable and critical users of media and technology.



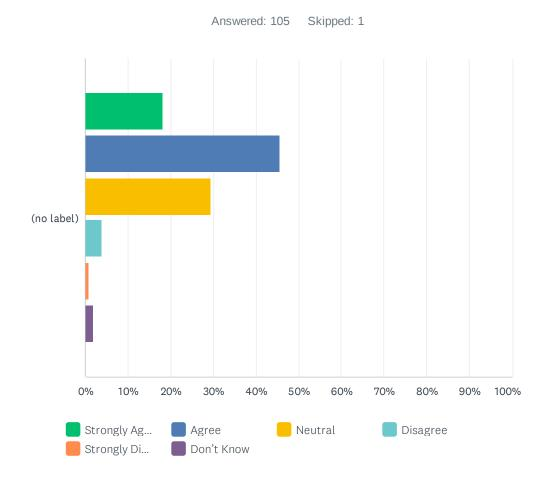
	STRONGLY AGREE	AGREE	NEUTRAL	DISAGREE	STRONGLY DISAGREE	DON'T KNOW	TOTAL	WEIGHTED AVERAGE
(no	25.71%	52.38%	15.24%	2.86%	0.95%	2.86%		
label)	27	55	16	3	1	3	105	3.90

Q23 The curriculum and instruction at Rosary Academy prepares students to be capable and critical users of media and technology.



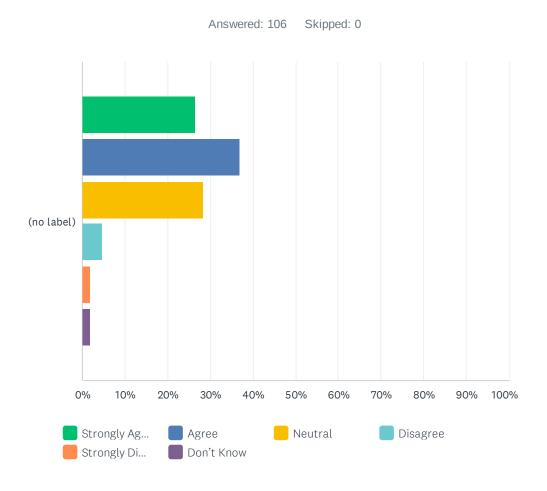
	STRONGLY AGREE	AGREE	NEUTRAL	DISAGREE	STRONGLY DISAGREE	DON'T KNOW	TOTAL	WEIGHTED AVERAGE
(no	27.36%	51.89%	15.09%	1.89%	0.94%	2.83%		
label)	29	55	16	2	1	3	106	3.94

Q24 Teachers use effective instruction to deliver the curriculum.



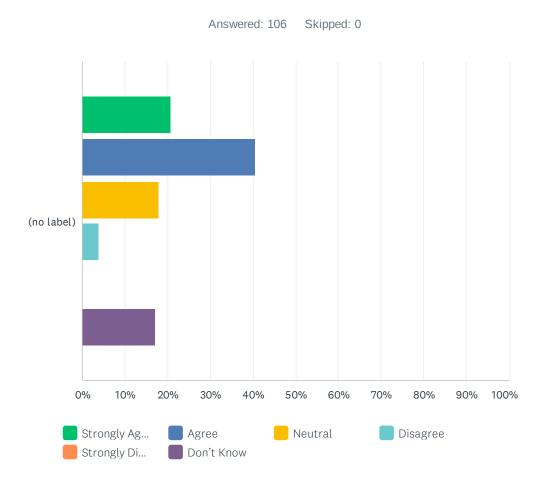
	STRONGLY AGREE	AGREE	NEUTRAL	DISAGREE	STRONGLY DISAGREE	DON'T KNOW	TOTAL	WEIGHTED AVERAGE
(no label)	18.10% 19	45.71% 48	29.52% 31	3.81% 4	0.95% 1	1.90% 2	105	3.70

Q25 At Rosary Academy, teachers use different teaching approaches to meet the diverse needs of all students.



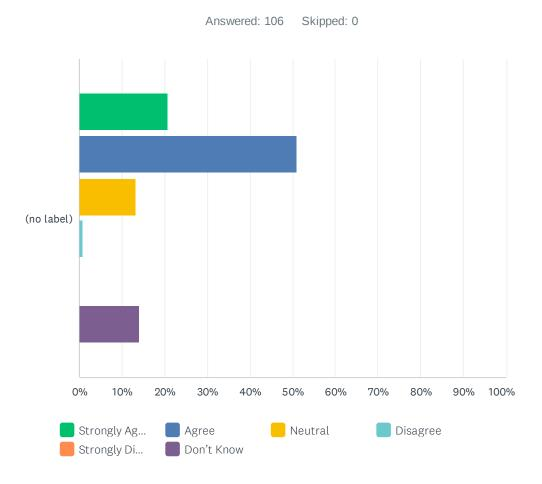
	STRONGLY AGREE	AGREE	NEUTRAL	DISAGREE	STRONGLY DISAGREE	DON'T KNOW	TOTAL	WEIGHTED AVERAGE
(no	26.42%	36.79%	28.30%	4.72%	1.89%	1.89%		
label)	28	39	30	5	2	2	106	3.75

Q26 At Rosary Academy, teachers work together to help each other become better teachers.



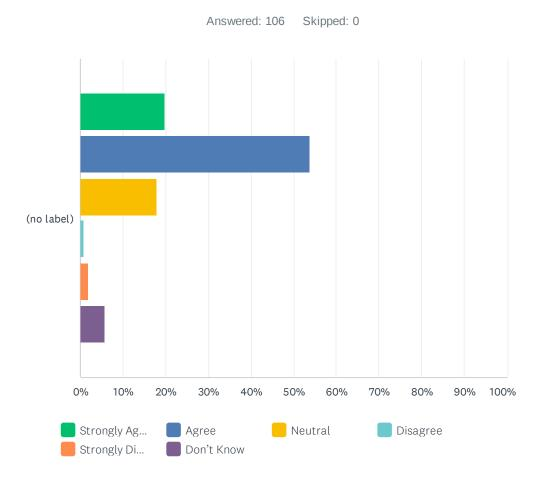
	STRONGLY AGREE	AGREE	NEUTRAL	DISAGREE	STRONGLY DISAGREE	DON'T KNOW	TOTAL	WEIGHTED AVERAGE
(no	20.75%	40.57%	17.92%	3.77%	0.00%	16.98%		
label)	22	43	19	4	0	18	106	3.27

Q27 At Rosary Academy, all administrators, faculty, and staff engage in ongoing professional development.



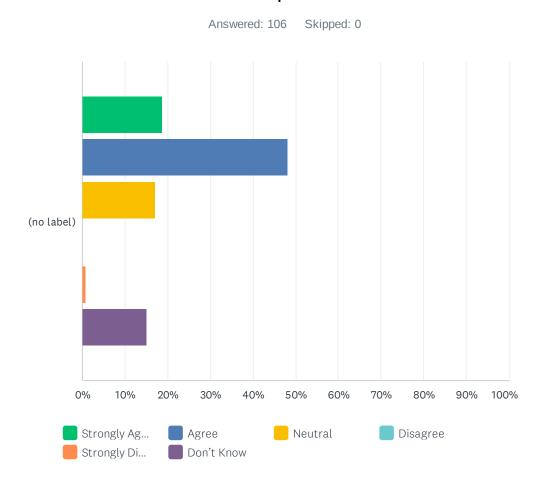
	STRONGLY AGREE	AGREE	NEUTRAL	DISAGREE	STRONGLY DISAGREE	DON'T KNOW	TOTAL	WEIGHTED AVERAGE
(no	20.75%	50.94%	13.21%	0.94%	0.00%	14.15%		
label)	22	54	14	1	0	15	106	3.49

Q28 At Rosary Academy, teachers follow school-wide policies and procedures to fairly evaluate and communicate student performance.



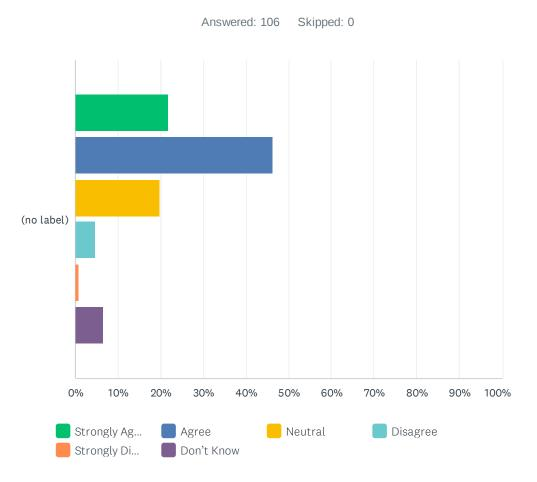
	STRONGLY AGREE	AGREE	NEUTRAL	DISAGREE	STRONGLY DISAGREE	DON'T KNOW	TOTAL	WEIGHTED AVERAGE
(no	19.81%	53.77%	17.92%	0.94%	1.89%	5.66%		
label)	21	57	19	1	2	6	106	3.72

Q29 At Rosary Academy, teachers work together to use data on student performance to review and improve courses and instruction.



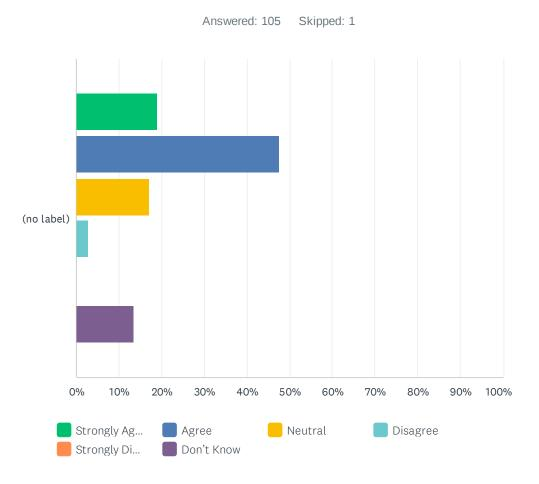
	STRONGLY AGREE	AGREE	NEUTRAL	DISAGREE	STRONGLY DISAGREE	DON'T KNOW	TOTAL	WEIGHTED AVERAGE
(no	18.87%	48.11%	16.98%	0.00%	0.94%	15.09%		
label)	20	51	18	0	1	16	106	3.39

Q30 Teachers vary the types of assessments they use to monitor individual and class-wide student learning.



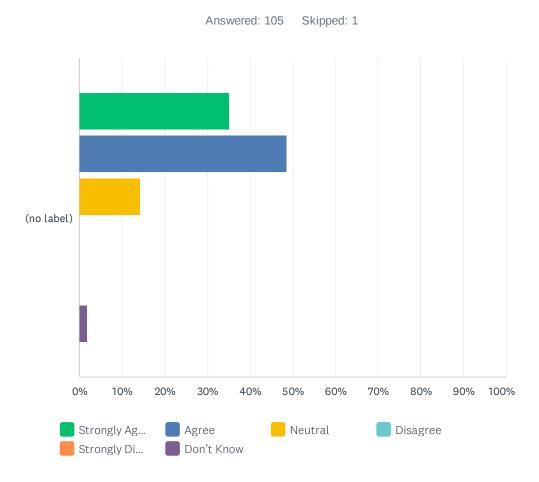
	STRONGLY AGREE	AGREE	NEUTRAL	DISAGREE	STRONGLY DISAGREE	DON'T KNOW	TOTAL	WEIGHTED AVERAGE
(no	21.70%	46.23%	19.81%	4.72%	0.94%	6.60%		
label)	23	49	21	5	1	7	106	3.63

Q31 Rosary Academy communicates how well students achieve compared to similar students locally and/or nationally.



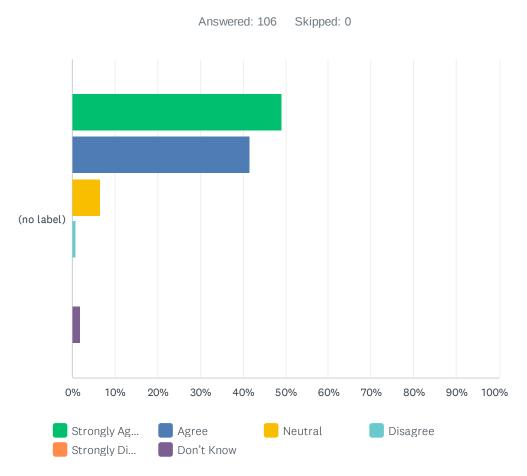
	STRONGLY AGREE	AGREE	NEUTRAL	DISAGREE	STRONGLY DISAGREE	DON'T KNOW	TOTAL	WEIGHTED AVERAGE
(no label)	19.05% 20	47.62% 50	17.14% 18	2.86%	0.00%	13.33% 14	105	3.43

Q32 Rosary Academy provides programs and services that help students successfully complete the school program (for example, guidance and resource programs).



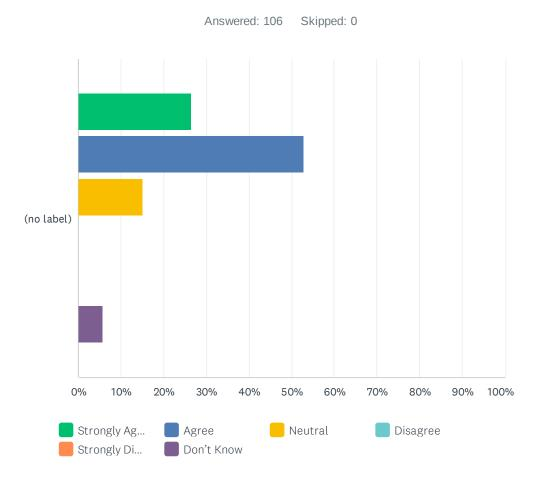
	STRONGLY AGREE	AGREE	NEUTRAL	DISAGREE	STRONGLY DISAGREE	DON'T KNOW	TOTAL	WEIGHTED AVERAGE
(no label)	35.24% 37	48.57% 51	14.29% 15	0.00%	0.00%	1.90% 2	105	4.13

Q33 Rosary Academy provides co-curricular and extra-curricular programs for students to develop their gifts and talents and enhance their creative, artistic, social/emotional, physical, and spiritual potential.



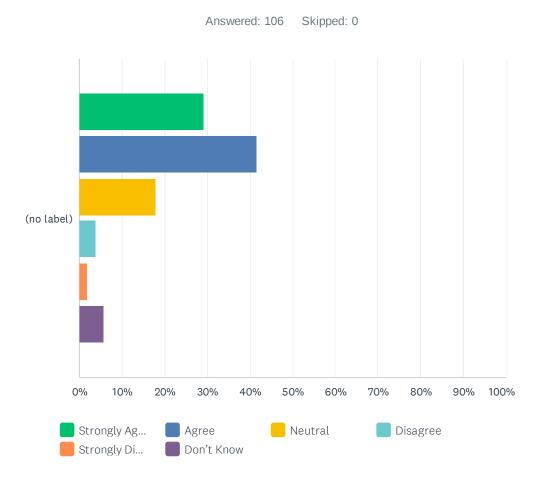
	STRONGLY AGREE	AGREE	NEUTRAL	DISAGREE	STRONGLY DISAGREE	DON'T KNOW	TOTAL	WEIGHTED AVERAGE
(no label)	49.06% 52	41.51% 44	6.60% 7	0.94% 1	0.00%	1.89% 2	106	4.33

Q34 Rosary Academy provides opportunities for parents/guardians to be involved in the education of their students.



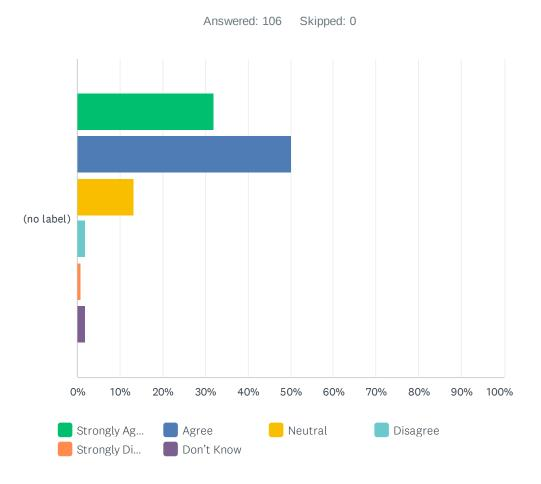
	STRONGLY AGREE	AGREE	NEUTRAL	DISAGREE	STRONGLY DISAGREE	DON'T KNOW	TOTAL	WEIGHTED AVERAGE
(no label)	26.42% 28	52.83% 56	15.09% 16	0.00%	0.00%	5.66% 6	106	3.89

Q35 Rosary Academy treats everyone who works at the school with consistency, fairness, and justice.



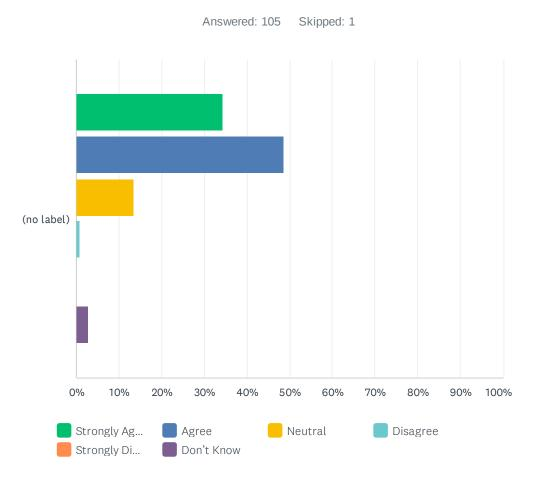
	STRONGLY AGREE	AGREE	NEUTRAL	DISAGREE	STRONGLY DISAGREE	DON'T KNOW	TOTAL	WEIGHTED AVERAGE
(no	29.25%	41.51%	17.92%	3.77%	1.89%	5.66%		
label)	31	44	19	4	2	6	106	3.75

Q36 Rosary Academy manages facilities, equipment, and technology in ways that enhance teaching and learning.



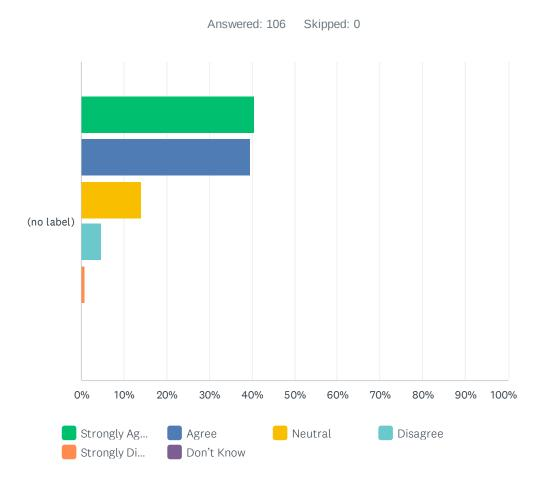
	STRONGLY AGREE	AGREE	NEUTRAL	DISAGREE	STRONGLY DISAGREE	DON'T KNOW	TOTAL	WEIGHTED AVERAGE
(no	32.08%	50.00%	13.21%	1.89%	0.94%	1.89%		
label)	34	53	14	2	1	2	106	4.05

Q37 Rosary Academy uses different ways to communicate all that is happening in our school to parents/guardians, the school community, and beyond.



	STRONGLY AGREE	AGREE	NEUTRAL	DISAGREE	STRONGLY DISAGREE	DON'T KNOW	TOTAL	WEIGHTED AVERAGE
(no label)	34.29% 36	48.57% 51	13.33% 14	0.95% 1	0.00%	2.86%	105	4.08

Q38 Rosary Academy does a good job of attracting new students to our school.



	STRONGLY AGREE	AGREE	NEUTRAL	DISAGREE	STRONGLY DISAGREE	DON'T KNOW	TOTAL	WEIGHTED AVERAGE
(no	40.57%	39.62%	14.15%	4.72%	0.94%	0.00%		
label)	43	42	15	5	1	0	106	4.14

Q39 Please identify 3 of the school's areas of strength.

Answered: 105 Skipped: 1

Q40 Please identify 3 of the areas of growth that you believe the school should include in the Educational Improvement Plan that will be developed as a part of this accreditation process.

Answered: 98 Skipped: 8