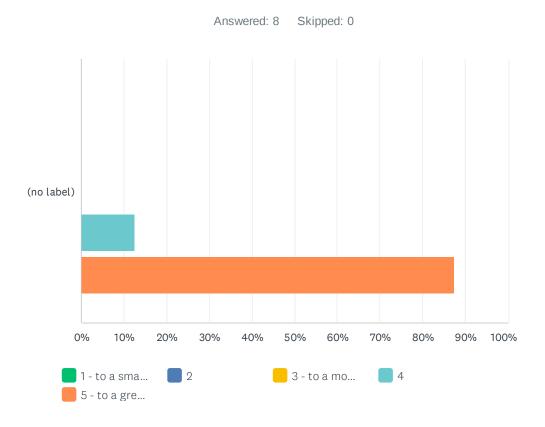
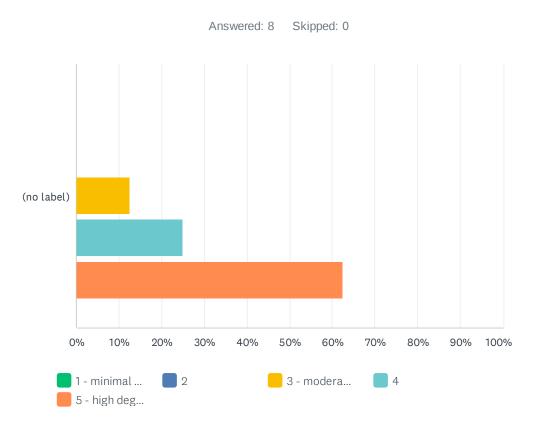
Q1 Rosary Academy has a Catholic Identity that is discernible to the larger community.



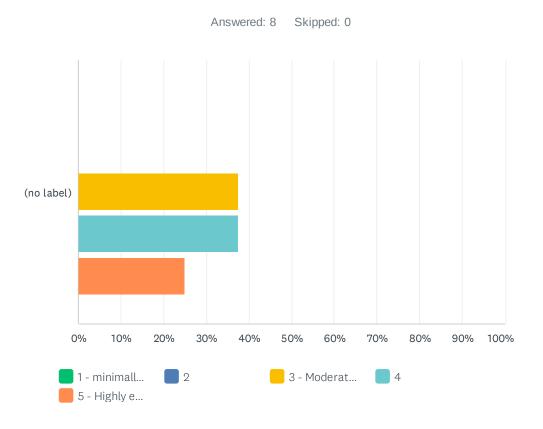
	1 - TO A SMALL DEGREE	2	3 - TO A MODERATE DEGREE	4	5 - TO A GREAT DEGREE	TOTAL	WEIGHTED AVERAGE
(no	0.00%	0.00%	0.00%	12.50%	87.50%		
label)	0	0	0	1	7	8	4.88

Q2 What degree of collaboration exists between the administration and the consultative school board?



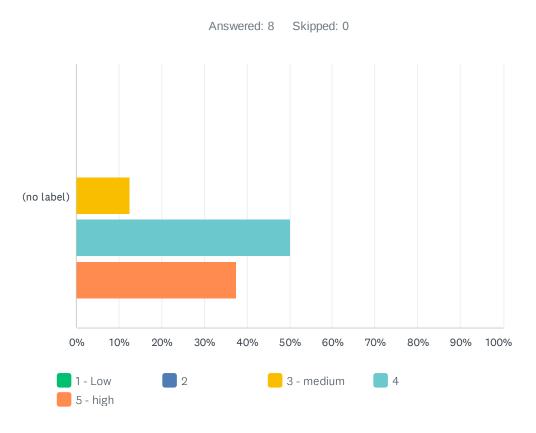
	1 - MINIMAL DEGREE	2	3 - MODERATE DEGREE	4	5 - HIGH DEGREE	TOTAL	WEIGHTED AVERAGE
(no	0.00%	0.00%	12.50%	25.00%	62.50%		
label)	0	0	1	2	5	8	4.50

Q3 How would you rate the overall effectiveness of the consultative school board operations?



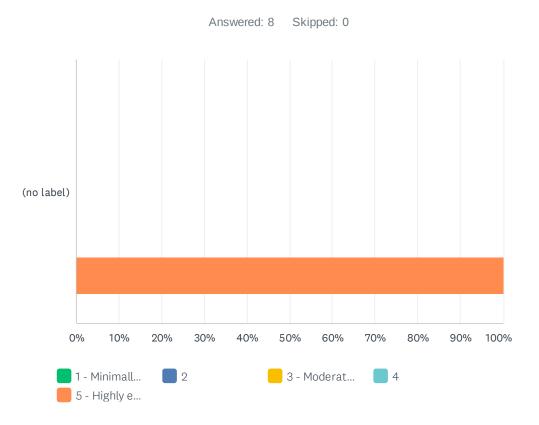
	1 - MINIMALLY EFFECTIVE	2	3 - MODERATELY EFFECTIVE	4	5 - HIGHLY EFFECTIVE	TOTAL	WEIGHTED AVERAGE
(no	0.00%	0.00%	37.50%	37.50%	25.00%		
label)	0	0	3	3	2	8	3.88

Q4 What is your perception of the quality of the relationship between the school and the Diocese?



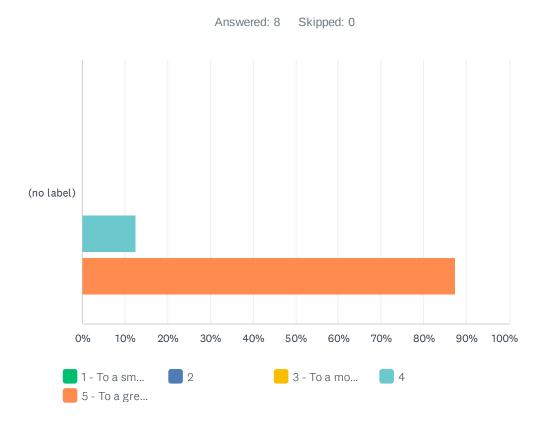
	1 - LOW	2	3 - MEDIUM	4	5 - HIGH	TOTAL	WEIGHTED AVERAGE	
(no label)	0.00%	0.00%	12.50% 1	50.00% 4	37.50% 3	8	4.2	25

Q5 How effective is the school in fulfilling its mission?



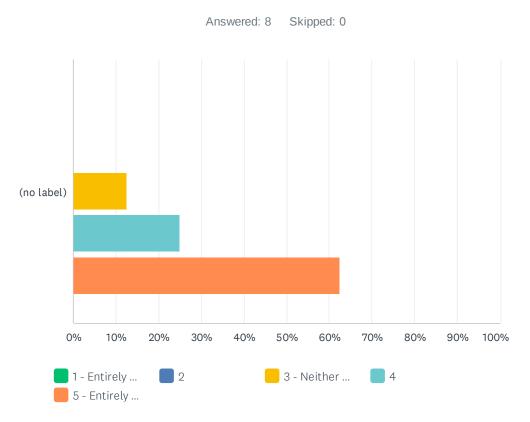
	1 - MINIMALLY EFFECTIVE	2	3 - MODERATELY EFFECTIVE	4	5 - HIGHLY EFFECTIVE	TOTAL	WEIGHTED AVERAGE
(no label)	0.00%	0.00%	0.00%	0.00%	100.00% 8	8	5.00

Q6 To what degree does the school foster a climate of learning and achievement?



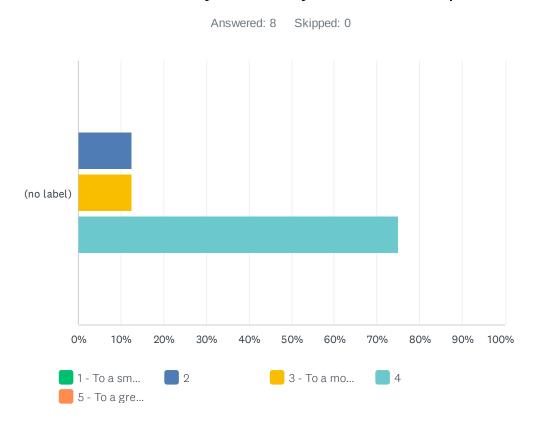
	1 - TO A SMALL DEGREE	2	3 - TO A MODERATE DEGREE	4	5 - TO A GREAT DEGREE	TOTAL	WEIGHTED AVERAGE
(no	0.00%	0.00%	0.00%	12.50%	87.50%		
label)	0	0	0	1	7	8	4.88

Q7 Upon graduation, students demonstrate the Integral Student Outcomes in which students become integrated, holistic young women who think critically, communicate effectively, and embody their religious faith



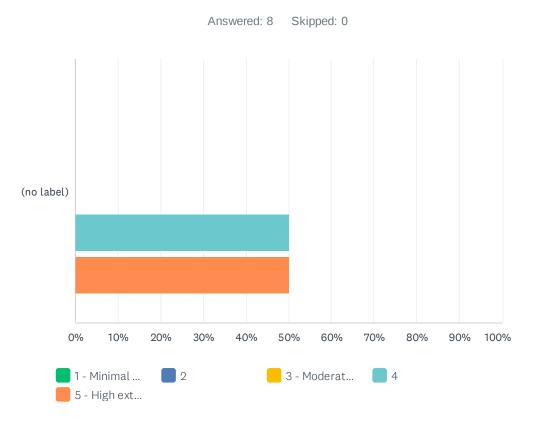
	1 - ENTIRELY DISAGREE	2	3 - NEITHER AGREE NOR DISAGREE	4	5 - ENTIRELY AGREE	TOTAL	WEIGHTED AVERAGE
(no	0.00%	0.00%	12.50%	25.00%	62.50%		
label)	0	0	1	2	5	8	4.50

Q8 What is your perception of the degree that the partner (feeder) schools collaborate in Rosary Academy's recruitment process?



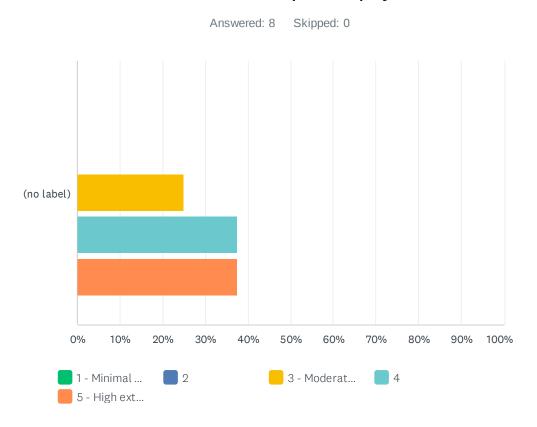
	1 - TO A SMALL DEGREE	2	3 - TO A MODERATE DEGREE	4	5 - TO A GREAT DEGREE	TOTAL	WEIGHTED AVERAGE
(no	0.00%	12.50%	12.50%	75.00%	0.00%		
label)	0	1	1	6	0	8	3.63

Q9 To what extent are the school's enrollment operations consistent with its mission and philosophy?



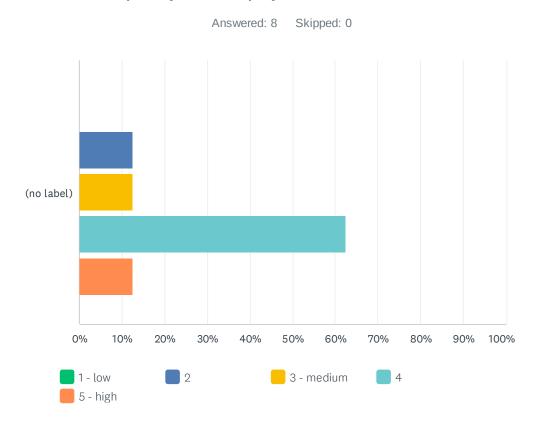
	1 - MINIMAL EXTENT	2	3 - MODERATE EXTENT	4	5 - HIGH EXTENT	TOTAL	WEIGHTED AVERAGE
(no label)	0.00%	0.00%	0.00%	50.00% 4	50.00% 4	8	4.50

Q10 To what extent are the school's financial aid practices consistent with its mission and philosophy?



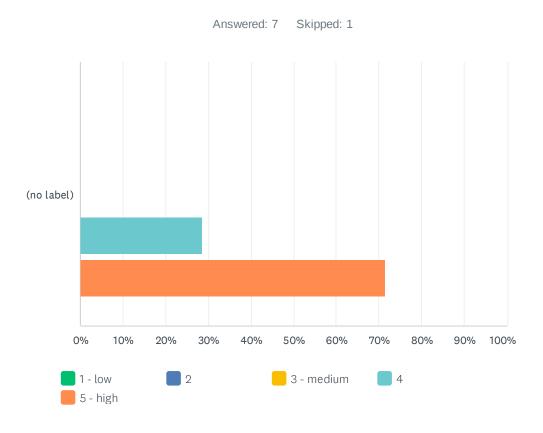
	1 - MINIMAL EXTENT	2	3 - MODERATE EXTENT	4	5 - HIGH EXTENT	TOTAL	WEIGHTED AVERAGE
(no	0.00%	0.00%	25.00%	37.50%	37.50%		
label)	0	0	2	3	3	8	4.13

Q11 Please rate the quality of the physical environment of the classrooms.



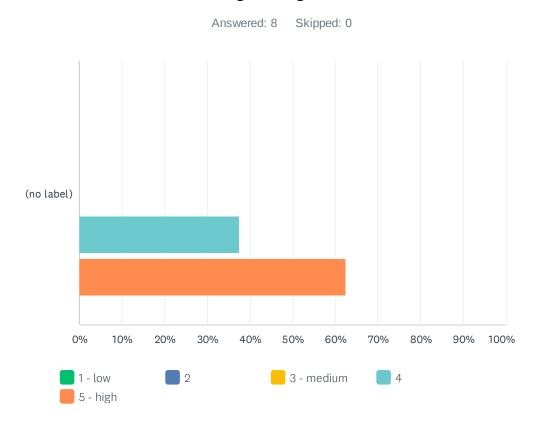
	1 - LOW	2	3 - MEDIUM	4	5 - HIGH	TOTAL	WEIGHTED AVERAGE
(no label)	0.00%	12.50% 1	12.50% 1	62.50% 5	12.50% 1	8	3.75

Q12 Please rate the level of cleanliness and maintenance of the internal school classrooms and facilities.



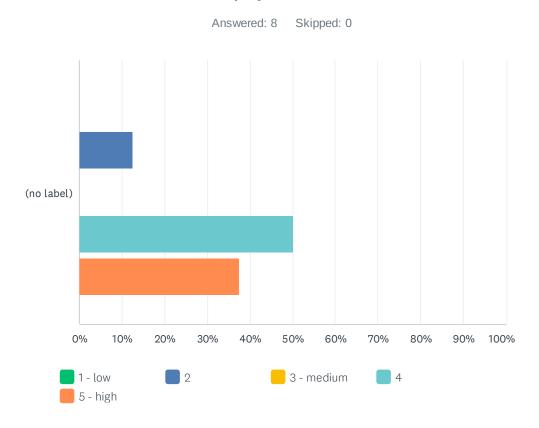
1-	LOW	2	3 - MEDIUM	4	5 - HIGH	TOTAL	WEIGHTED AVERAGE	
(no label)	0.00%	0.00%	0.00%	28.57% 2	71.43% 5	7		4.71

Q13 Please rate the level of cleanliness and maintenance of the external building and grounds.



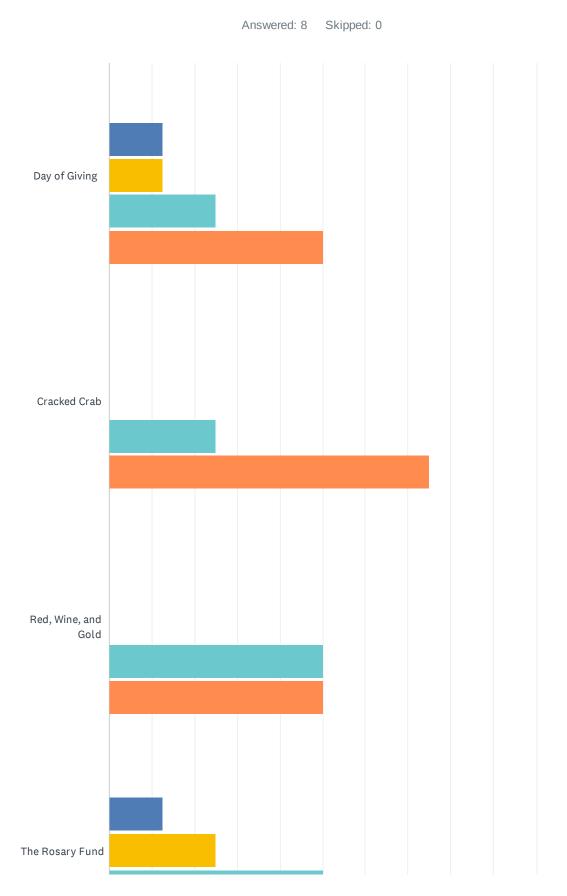
	1 - LOW	2	3 - MEDIUM	4	5 - HIGH	TOTAL	WEIGHTED AVERAGE	
(no label)	0.00%	0.00%	0.00%	37.50% 3	62.50% 5	8		4.63

Q14 Please rate the overall physical attractiveness of the school.

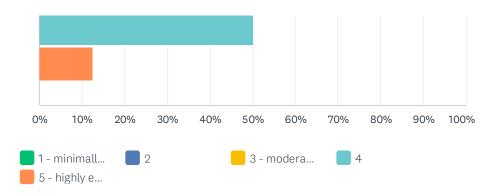


-	1 - LOW	2	3 - MEDIUM	4	5 - HIGH	TOTAL	WEIGHTED AVERAGE
(no label)	0.00%	12.50% 1	0.00%	50.00% 4	37.50% 3	8	4.13

Q15 Please rate the effectiveness of the following three sources of income:

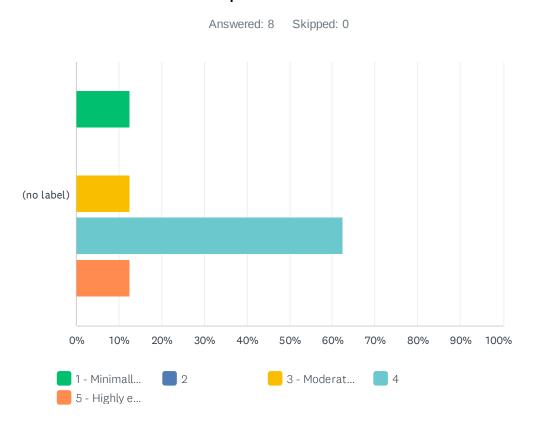


Consultative School Board Survey Fall



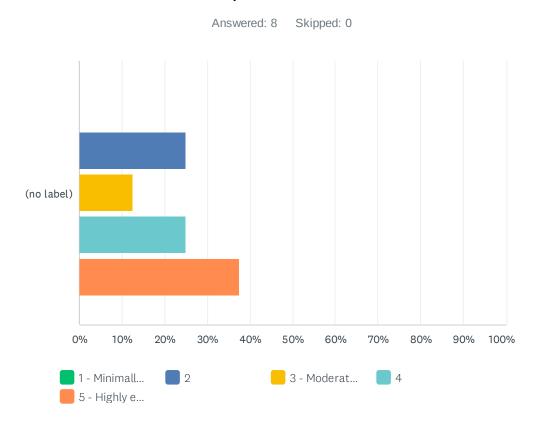
	1 - MINIMALLY EFFECTIVE	2	3 - MODERATELY EFFECTIVE	4	5 - HIGHLY EFFECTIVE	TOTAL	WEIGHTED AVERAGE
Day of Giving	0.00%	12.50% 1	12.50% 1	25.00% 2	50.00% 4	8	4.13
Cracked Crab	0.00%	0.00%	0.00%	25.00% 2	75.00% 6	8	4.75
Red, Wine, and Gold	0.00%	0.00%	0.00%	50.00% 4	50.00% 4	8	4.50
The Rosary Fund	0.00%	12.50% 1	25.00% 2	50.00% 4	12.50% 1	8	3.63

Q16 How would you rate the overall effectiveness of the budget-setting process?



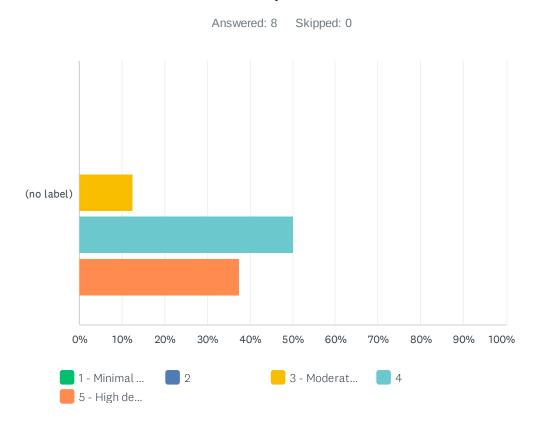
	1 - MINIMALLY EFFECTIVE	2	3 - MODERATELY EFFECTIVE	4	5 - HIGHLY EFFECTIVE	TOTAL	WEIGHTED AVERAGE
(no label)	12.50%	0.00%	12.50%	62.50%	12.50%	Q	3.63
iabei)					т		3.03

Q17 How would you rate the overall effectiveness of the budget-monitoring process?



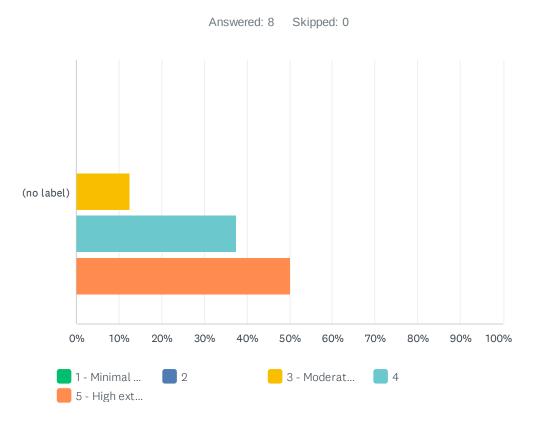
	1 - MINIMALLY EFFECTIVE	2	3 - MODERATELY EFFECTIVE	4	5 - HIGHLY EFFECTIVE	TOTAL	WEIGHTED AVERAGE
(no	0.00%	25.00%	12.50%	25.00%	37.50%		
label)	0	2	1	2	3	8	3.75

Q18 How would you rate the degree of transparency of the school's financial operations?



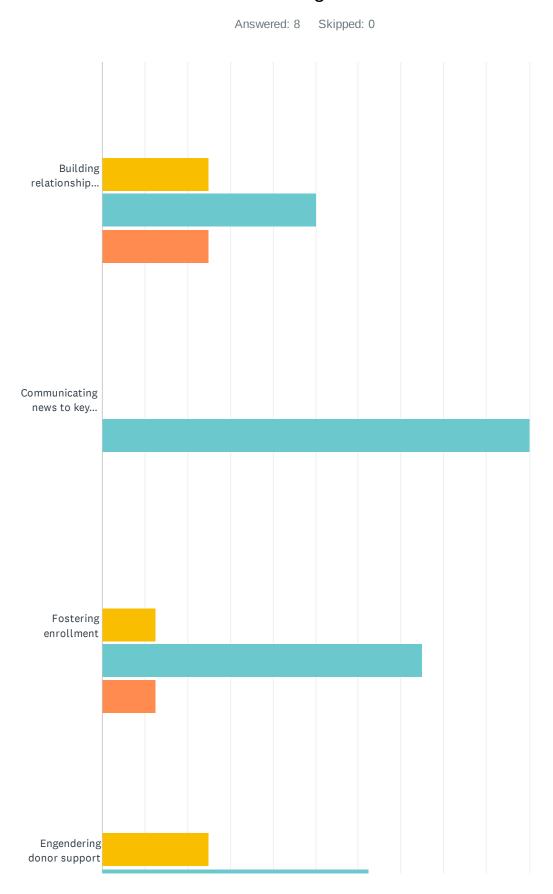
	1 - MINIMAL DEGREE	2	3 - MODERATE DEGREE	4	5 - HIGH DEGREE	TOTAL	WEIGHTED AVERAGE
(no	0.00%	0.00%	12.50%	50.00%	37.50%		
label)	0	0	1	4	3	8	4.25

Q19 To what extent do the school's financial operations conform with its mission and philosophy?

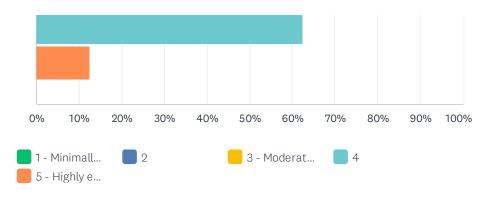


	1 - MINIMAL EXTENT	2	3 - MODERATE EXTENT	4	5 - HIGH EXTENT	TOTAL	WEIGHTED AVERAGE
(no	0.00%	0.00%	12.50%	37.50%	50.00%		
label)	0	0	1	3	4	8	4.38

Q20 Please rate the effectiveness of the school's promotional operations in the following areas:

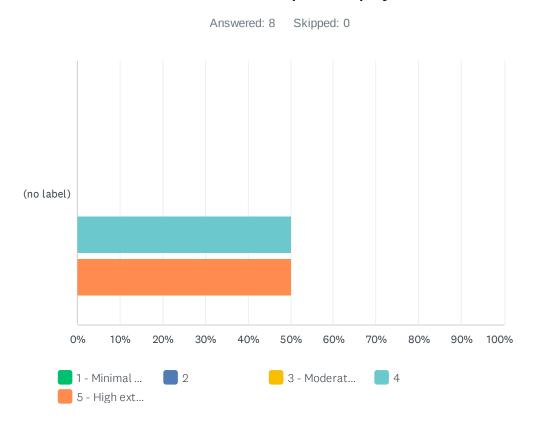


Consultative School Board Survey Fall



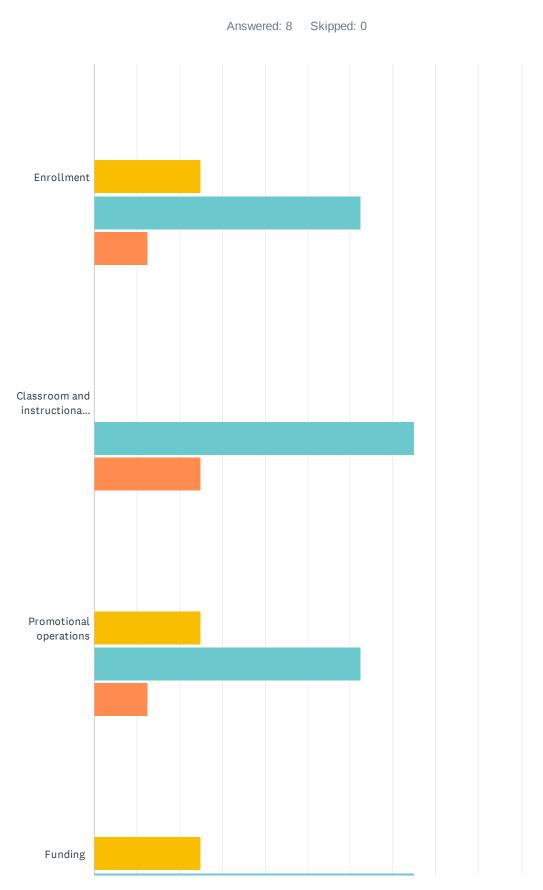
	1 - MINIMALLY EFFECTIVE	2	3 - MODERATELY EFFECTIVE	4	5 - HIGHLY EFFECTIVE	TOTAL	WEIGHTED AVERAGE
Building relationships with key groups	0.00%	0.00%	25.00% 2	50.00% 4	25.00% 2	8	4.00
Communicating news to key groups	0.00%	0.00%	0.00%	100.00%	0.00%	8	4.00
Fostering enrollment	0.00%	0.00%	12.50% 1	75.00% 6	12.50% 1	8	4.00
Engendering donor support	0.00%	0.00%	25.00% 2	62.50% 5	12.50% 1	8	3.88

Q21 To what extent do the school's promotional operations conform with its mission and philosophy?

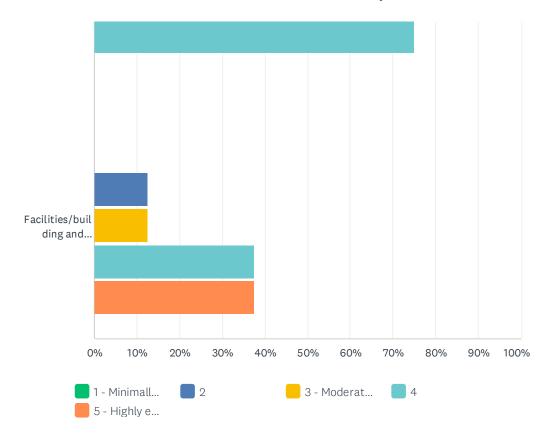


	1 - MINIMAL EXTENT	2	3 - MODERATE EXTENT	4	5 - HIGH EXTENT	TOTAL	WEIGHTED AVERAGE
(no	0.00%	0.00%	0.00%	50.00%	50.00%		
label)	0	0	0	4	4	8	4.50

Q22 Please rate the effectiveness of the school's planning in the following areas:

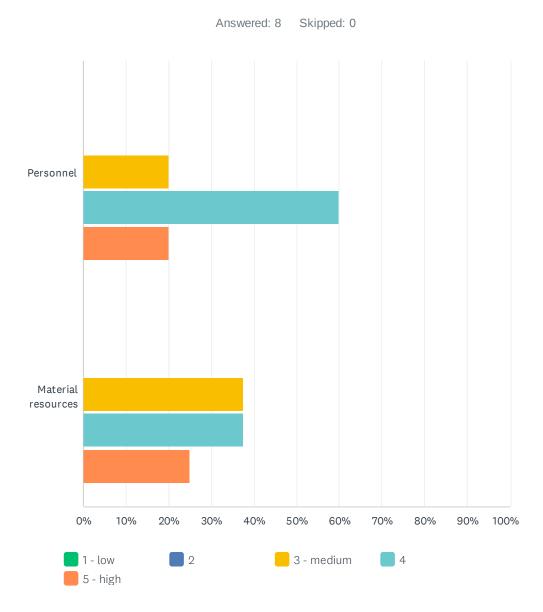


Consultative School Board Survey Fall



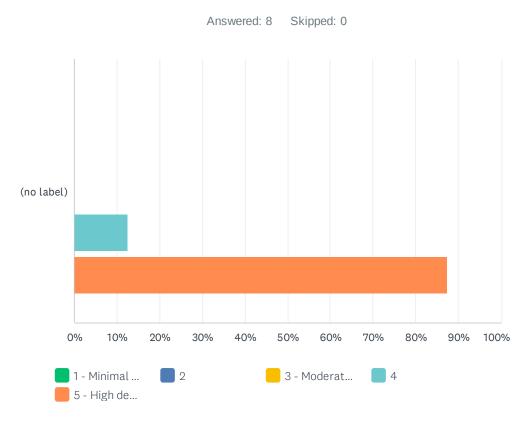
	1 - MINIMALLY EFFECTIVE	2	3 - MODERATELY EFFECTIVE	4	5 - HIGHLY EFFECTIVE	TOTAL	WEIGHTED AVERAGE
Enrollment	0.00%	0.00%	25.00%	62.50%	12.50%		
	0	0	2	5	1	8	3.88
Classroom and	0.00%	0.00%	0.00%	75.00%	25.00%		
instructional resources	0	0	0	6	2	8	4.25
Promotional operations	0.00%	0.00%	25.00%	62.50%	12.50%		
	0	0	2	5	1	8	3.88
Funding	0.00%	0.00%	25.00%	75.00%	0.00%		
	0	0	2	6	0	8	3.75
Facilities/building and	0.00%	12.50%	12.50%	37.50%	37.50%		
grounds	0	1	1	3	3	8	4.00

Q23 Please rate the adequacy of the resources available for the Advancement Office.



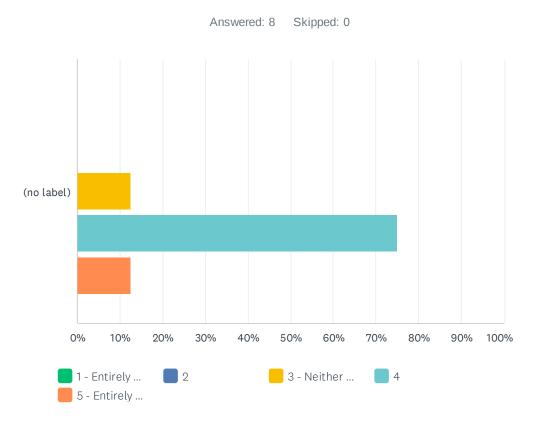
	1 - LOW	2	3 - MEDIUM	4	5 - HIGH	TOTAL	WEIGHTED AVERAGE
Personnel	0.00%	0.00%	20.00% 1	60.00%	20.00%	5	4.00
Material resources	0.00%	0.00%	37.50% 3	37.50% 3	25.00% 2	8	3.88

Q24 To what degree is there a spirit of Christian community among faculty, administration, staff, parents, and students?



	1 - MINIMAL DEGREE	2	3 - MODERATE DEGREE	4	5 - HIGH DEGREE	TOTAL	WEIGHTED AVERAGE
(no	0.00%	0.00%	0.00%	12.50%	87.50%		
label)	0	0	0	1	7	8	4.88

Q25 The organization and operation of the school are optimal



	1 - ENTIRELY DISAGREE	2	3 - NEITHER AGREE NOR DISAGREE	4	5 - ENTIRELY AGREE	TOTAL	WEIGHTED AVERAGE
(no label)	0.00%	0.00%	12.50% 1	75.00% 6	12.50% 1	8	4.00

Q26 Please list what you consider to be the 3-5 most significant accomplishments/decisions of the consultative school board in the most recent three-year period.

Answered: 7 Skipped: 1